TAIYO HOLDINGS CO., LTD.

## Consolidated Financial Result Digest FY11/12 First Quarter



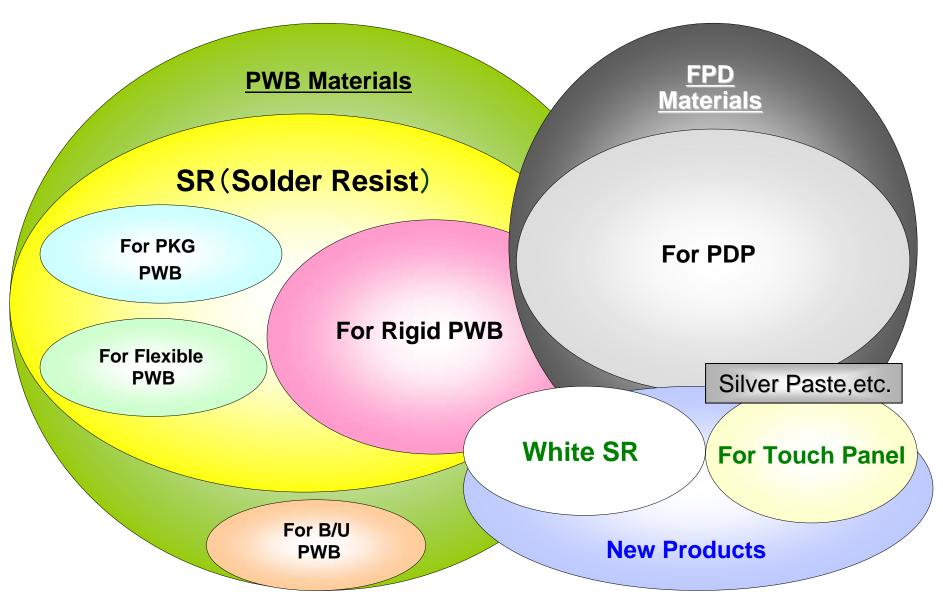
August 9, 2011

sal cor Th not

Any information incorporated in this document is not intended for suggestion of purchase or sale of equity share of the company. All the description and projection are based on the company's own analysis at the time of compilation, and their accuracy is not guaranteed. These data may be revised without prior announcement. The company will neither assume nor compensate any loss of anybody resulting from decision based on information provided here.

Copyright © 2011 TAIYO HOLDINGS CO., LTD. All Rights Reserved.

## Classification



Word	Implication		
"PWB Materials" (Printed Wiring Board)	Chemical Products for Printed Wiring Boards		
"FPD Materials" (Flat Panel Display)	Chemical Products for Flat Panel Display Panels		
"PDP Materials" (Plasma Display Panel)	Chemical Products for Plasma Display Panels		
″SR″	Solder Resist Ink or Solder Mask		
"PKG Materials" (Package)	Chemical Products for IC Package Substrates		



# Actuals FY 11/12 First Quarter

(¥ millions )

	FY 10/11 Q1	FY 11/12 Q1	Diff.	Change in %
Sales	10,457	10,521	64	0.6%
Ope. Income	1,852	1,310	(541)	(29.3%)
Ordinary Income	1,852	1,318	(534)	(28.8%)
Net Income	1,169	813	(356)	(30.4%)
<ave. exchange="" rate=""></ave.>				
USD	91.7	81.7	(10.0)	(10.9%)

#### DPWB materials

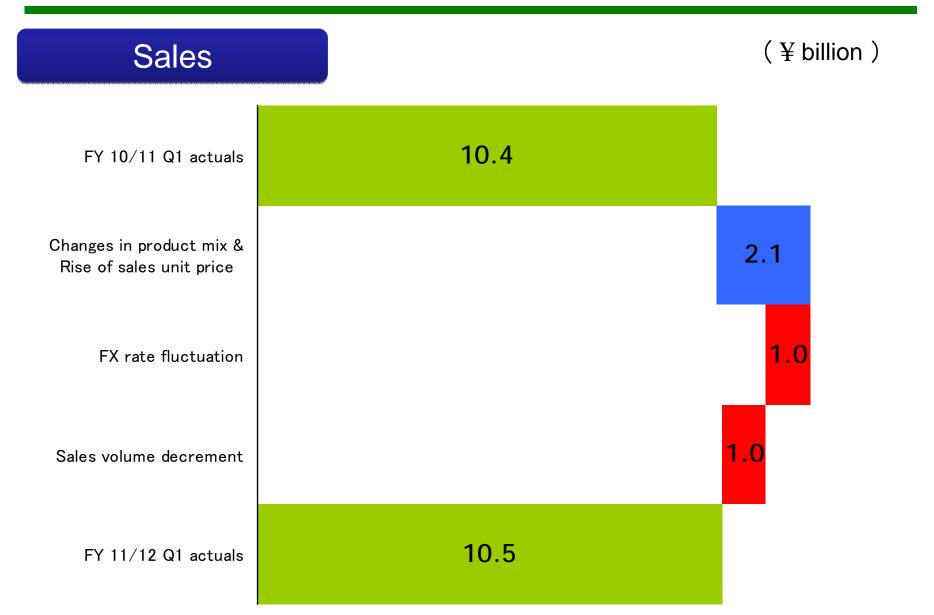
- Sales of PKG board materials were good, but Other product groups declined.
- -Sales volume decreased about 10% year-on-year.
- Ave. Sales price fell due to a strong yen.

#### **DFPD** materials

- -Sales volume decreased about 4% year-on-year.
- higher average sales unit prices owing to a

sharp increase in the price of silver

#### Factors of sales increase

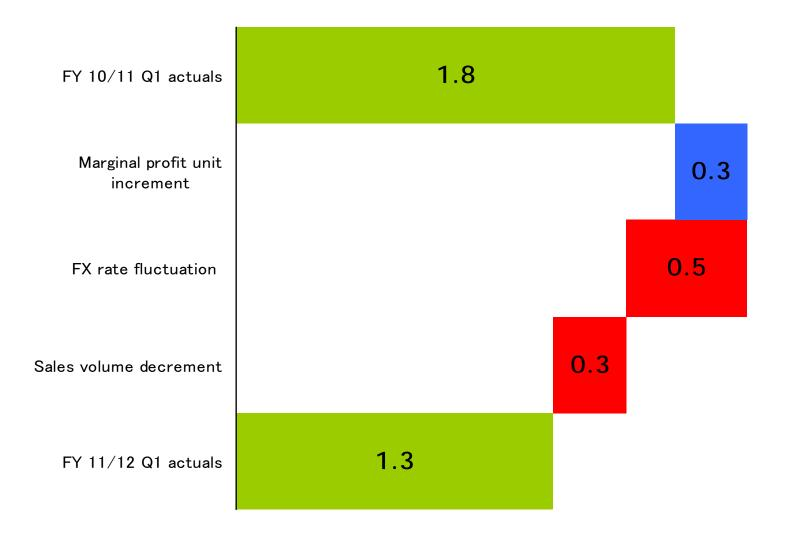


Copyright © 2011 TAIYO HOLDINGS CO., LTD. All Rights Reserved.

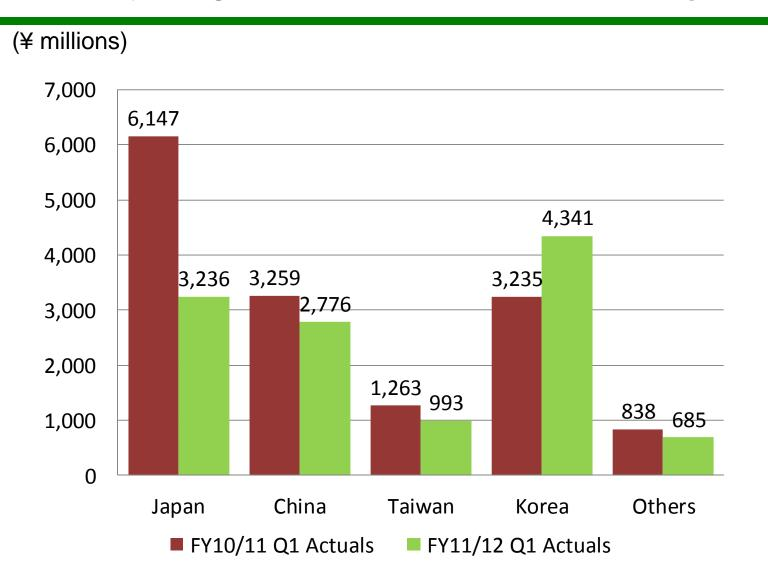
#### Factors of profit decrease

Ope.Income

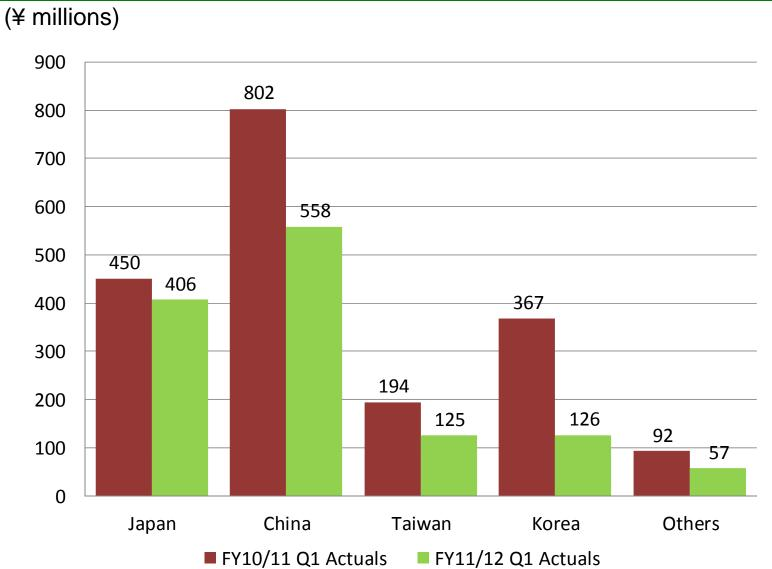
(¥ billion)



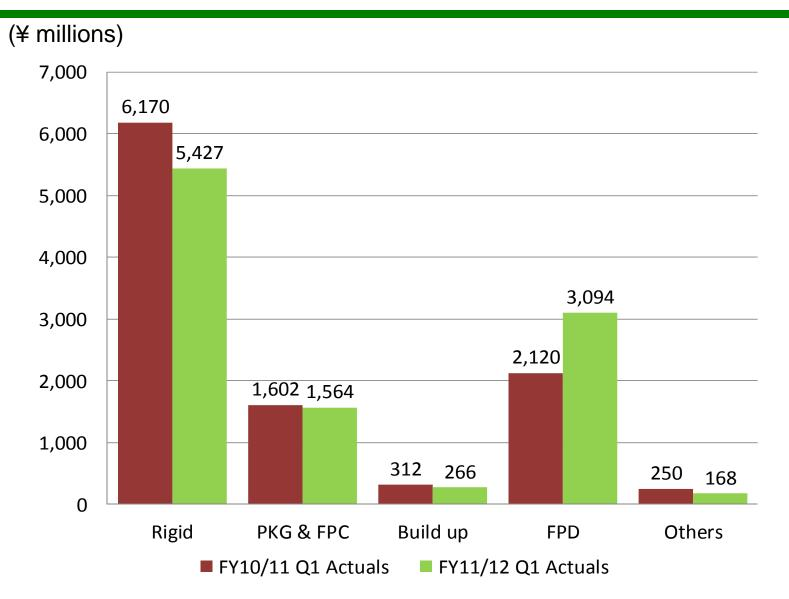
#### Results by segment sales



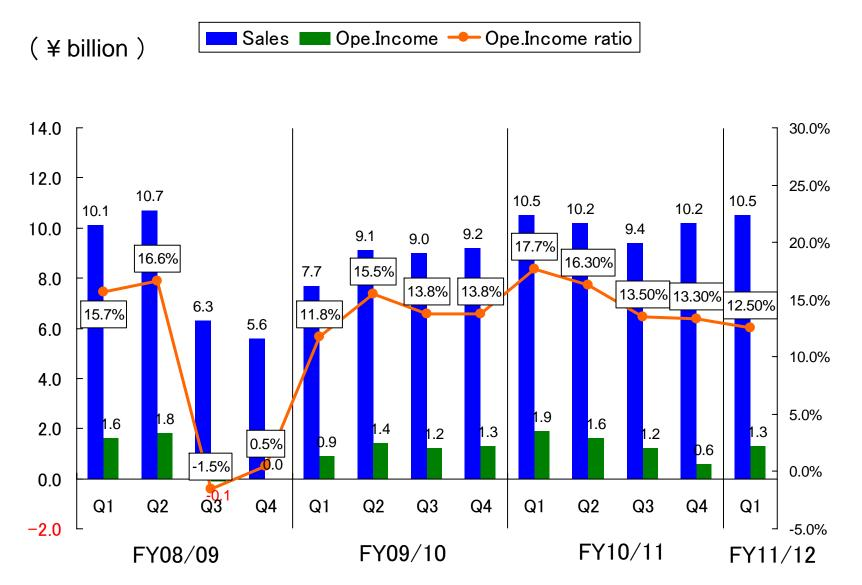
### Results by segment income



### Sales by product line



TAIYO HOLDINGS CO., LTD.



Copyright © 2011 TAIYO HOLDINGS CO., LTD. All Rights Reserved.

#### **Trend of Financial Results**

(¥ billions)

