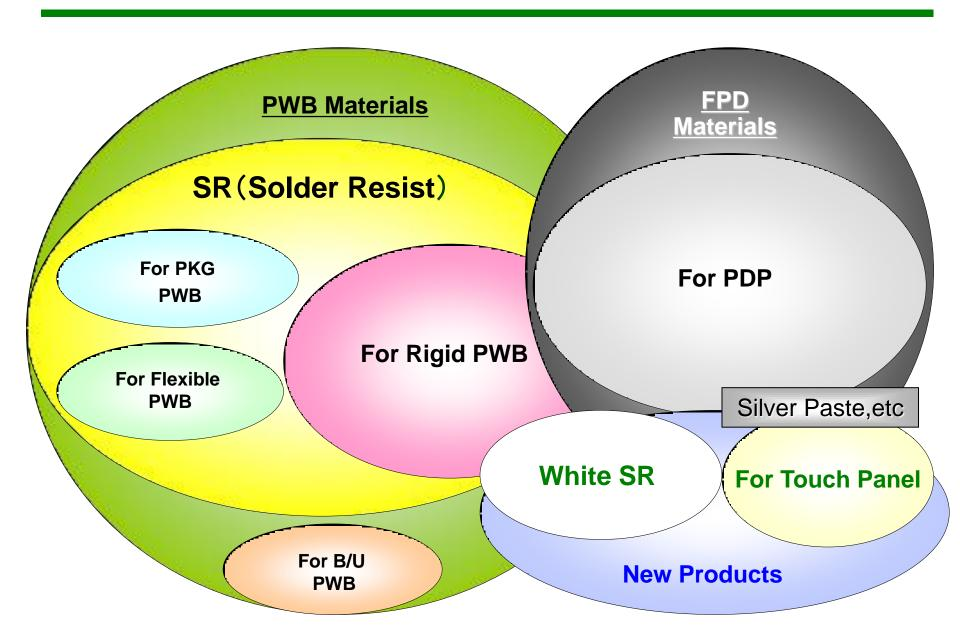
Consolidated Financial Result Digest FY12/13 First Quarter



August 9, 2012



Any information incorporated in this document is not intended for suggestion of purchase or sale of equity share of the company . All the description and projection are based on the company's own analysis at the time of compilation , and their accuracy is not guaranteed . These data may be revised without prior announcement . The company will neither assume nor compensate any loss of anybody resulting from decision based on information provided here .



Word	Implication		
"PWB Materials" (Printed Wiring Board)	Chemical Products for Printed Wiring Boards		
"FPD Materials" (Flat Panel Display)	Chemical Products for Flat Panel Display Panels		
"PDP Materials" (Plasma Display Panel)	Chemical Products for Plasma Display Panels		
"SR"	Solder Resist Ink or Solder Mask		
"PKG Materials" (Package)	Chemical Products for IC Package Substrates		

FY 12/13 First Quarter – Actuals

(JPY millions)

Items	FY 11/12 Q1	FY 12/13 Q1	Diff.	Change in %
Sales	10,521	9,215	(1,306)	(12.4%)
Ope. Income	1,310	1,116	(194)	(14.8%)
Ordinary Income	1,318	1,204	(114)	(8.6%)
Net Income	813	898	85	10.4%
<ave. exchange<="" th=""><th></th><th></th><th></th></ave.>				
JPY/USD	81.70	80.75	(0.95)	(1.2%)

Performance Digest for FY 12/13 Q1



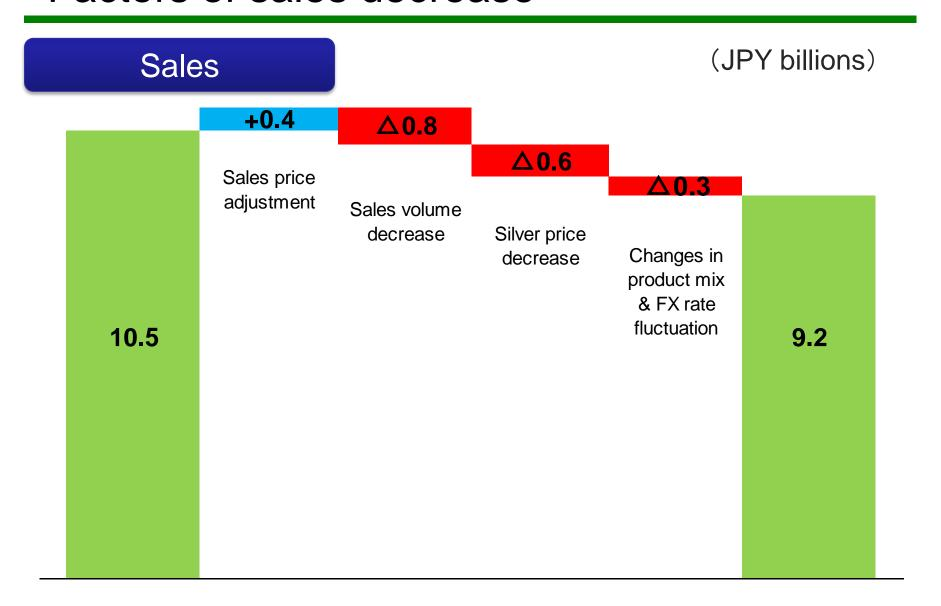
□PWB materials

- Sales volume of low priced products increased.
- Total sales volume was similar to the same period of the last year.
- Ave. Selling price fell by 1% from the same period of the last year.

□FPD materials

- Sales volume decreased drastically year-on-year.
- •Ave. selling price fell by 8% due to the decrease of the price of silver from the last year.

Factors of sales decrease



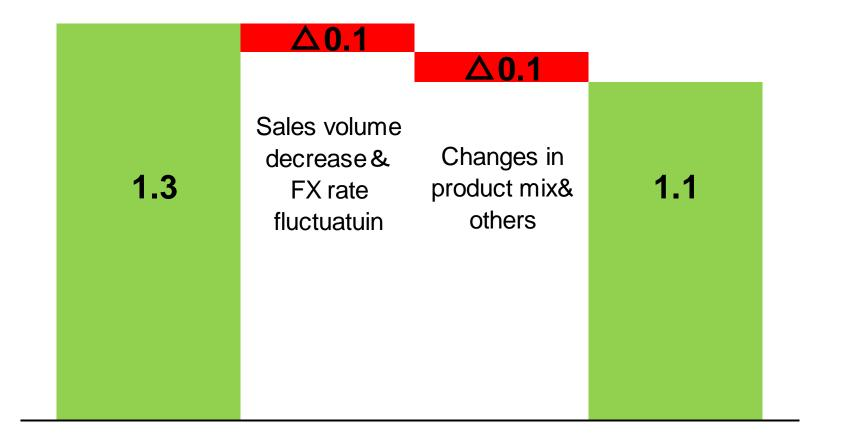
FY 11/12 Q1 actuals

FY 12/13 Q1 actuals

Factors of profit decrease

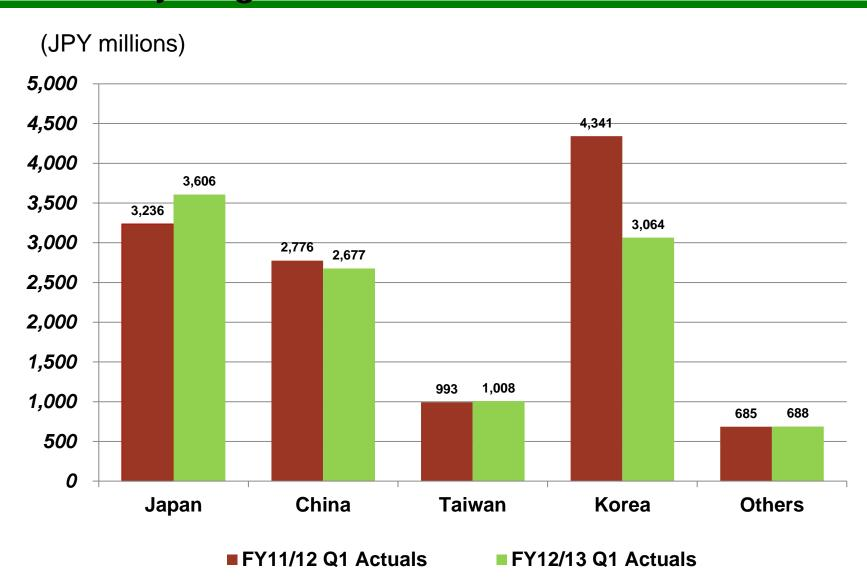
Operating Income

(JPY billions)

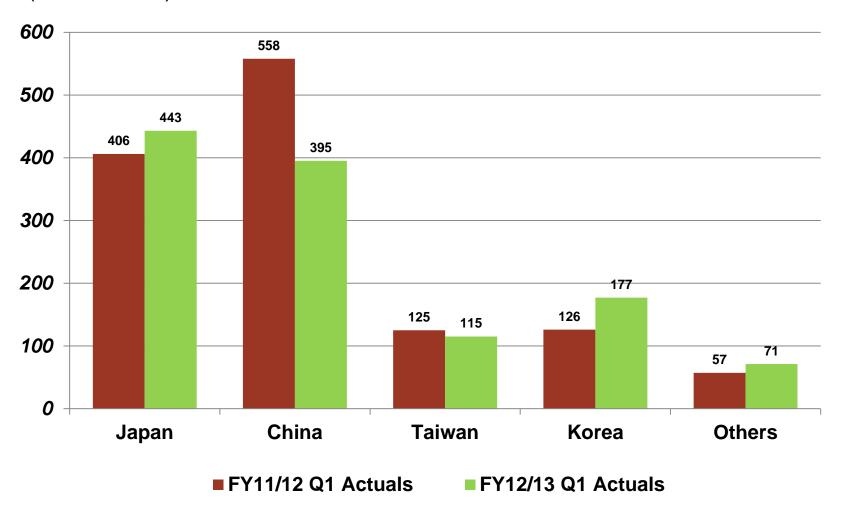


FY 11/12 Q1 acutals

FY 12/13 Q1 acutals

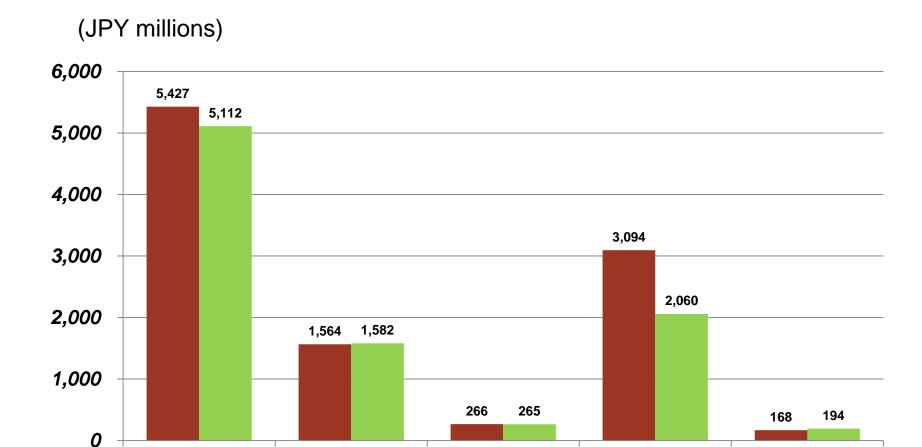


(JPY millions)



FPD

Sales by product line



■ FY11/12 Q1 Actuals ■ FY12/13 Q1 Actuals

Build up

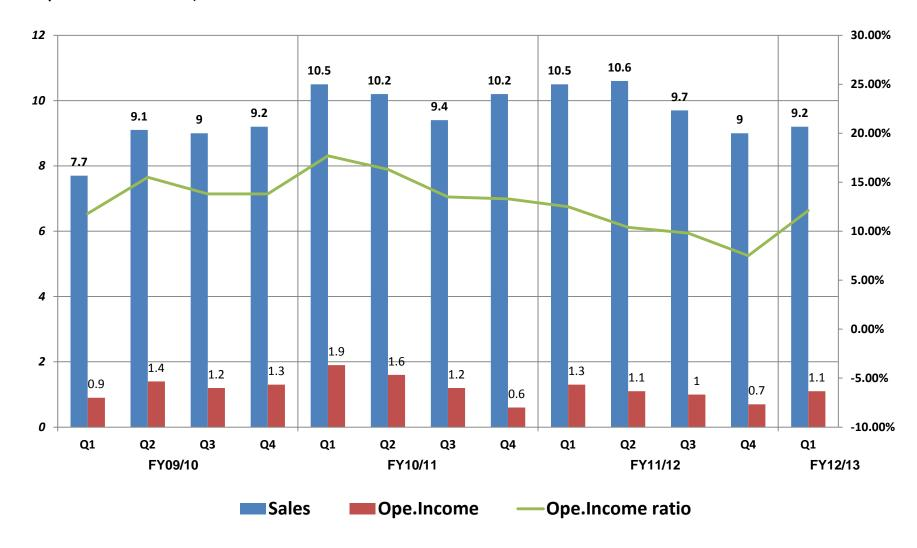
Others

Rigid

PKG & FPC

Quarterly financial results

(JPY billions)



Yearly Financial Results

(JPY billions)

